









WINDFORCE brand was established in 2012, through unremitting team efforts and innovation, WINDFORCE has developed over 1200 tire sizes covering PCR, UHP, SUV, 4X4, VAN, WINTER, ALL SEASON, as well as RACING TYRES.

WINDFORCE brand also has over 120 sizes for its TBR TYRES with full ranges covering steer, drive, trailer and all position wheel.

In line with the vision of "building a professional tire brand", WINDFORCE has obtained various certificates including ISO9001, China CCC, US DOT, EU E-MARK, EU Regulation 117, Saudi Arabia SASO, Nigeria SONCAP, Uruguay LATU, India BIS, Brazil INMENTRO, etc....

With the spirit of customer first, WINDFORCE has become a reliable brand focusing on quality products, and will continuously enhance its excellent services to all partners by our dedicated sales team.

No adventure without risk, no driving without safeguarding. On the way to the future, WINDFORCE TYRE is always around you.









WA1060 (05)





WA1062+(06)

WD2000 (10)

WD2020 (11)



WD2062 (15)

WD2088 (20)



WD2062+(16)









WD3080 (21)









WT3000 (23)

WT3020 (24)

WT3030 (25)





WA1066 07







WD2040 (12)





WD2048 (13)

















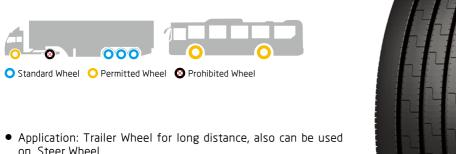


WHI000

· 🔕 - 🔪 🗌 🗌

on Steer Wheel.

000



- Suitable for high speed on good road surface application, with excellent anti-wet property and side-slip resistance.
- Longer mileage, Lower noise, Lower rolling resistance.



M+S 22.5-24.5 INCH

ltem No.	Sizes Description	Ply Rating	Tread Depth MM 1/32"	Standard Rim	Tubeless/ Tube	Rim position	Application				dB
H1000R01	11R22.5 148/145M	16	13.0 16.4	8.25	TL	Trailer	Highway	-	-	-	-
H1000R06	295/75R22.5 146/143M	16	11.0 14.0	9.00	TL	Trailer	Highway	-	-	-	-
H1000R04	11R24.5 149/146M	16	11.0 14.0	8.25	TL	Trailer	Highway	-	-	-	-
H1000R11	285/75R24.5 147/144M	16	11.0 14.0	8.25	TL	Trailer	Highway	-	-	-	-
H1000R07	295/80R22.5 152/149M	18	14.5 18.4	9.00	TL	Trailer	Highway	-	-	-	-
H1000R09	315/80R22.5 156/150M	20	14.5 18.4	9.00	TL	Trailer	Highway	-	-	-	-
H1000R08	12R22.5 152/149M	18	14.5 18.4	9.00	TL	Trailer	Highway	-	-	-	-
H1000R12	*255/70R22.5 140/137M	16	11.0 14.0	7.50	TL	Trailer	Highway	-	-	-	-

* New Developing Sizes. The labelling information is subjet to change without notice.



WHI020



- Standard Wheel Permitted Wheel ⑧ Prohibited Wheel
- Application: Steer Wheel for long distance, also can be used on Trailer Wheel.
- Suitable for high speed on good road surface application, with excellent durability, anti-side wear performance.
- Longer mileage, Lower noise, Good stone-picking prevention.

m+S 175-24.5 INCH


ltem No.	Sizes Description	Ply Rating	Tread Depth MM 1/32"	Standard Rim	Tubeless/ Tube	Rim position	Application				dB
H1020R26	*8.5R17.5 121/120L	16	12.0 15.0	6.00	TL	All	Highway	-	-	-	-
H1020R27	*9.5R17.5 131/129L	16	12.5 15.8	6.75	TL	All	Highway	-	-	-	-
H1020R02	215/75R17.5 127/124M	16	12.0 15.0	6.00	TL	All	Highway	E	С	В	73
H1020R28	215/75R17.5 135/133J	18	12.0 15.0	6.00	TL	All	Highway	E	С	В	73
H1020R03	*225/75R17.5 129/127M	16	12.0 15.0	6.75	TL	All	Highway	-	-	-	-
H1020R04	235/75R17.5 132/130M	16	12.5 15.8	6.75	TL	All	Highway	E	С	В	73
H1020R29	235/75R17.5 143/141J	18	12.5 15.8	6.75	TL	All	Highway	E	С	В	73
H1020R05	*245/70R17.5 136/134M	16	12.5 15.8	7.50	TL	All	Highway	-	-	-	-
H1020R06	225/70R19.5 128/126M	14	12.5 15.5	6.75	TL	All	Highway	E	С	В	73
H1020R07	245/70R19.5 136/134M	16	12.5 15.8	7.50	TL	All	Highway	E	С	В	73
H1020R08	265/70R19.5 140/138M	16	12.5 15.8	7.50	TL	All	Highway	E	С	В	73
H1020R09	285/70R19.5 146/144M	16	13.0 16.0	8.25	TL	All	Highway	-	-	-	-
H1020R30	285/70R19.5 150/148J	18	13.0 16.0	8.25	TL	All	Highway	E	С	В	73
H1020R25	11R22.5 148/145M	16	14.5 18.4	8.25	TL	All	Highway	D	С	В	73
H1020R14	295/75R22.5 146/143M	16	15.5 19.6	9.00	TL	All	Highway	D	С	В	73
H1020R22	11R24.5 149/146M	16	14.5 18.4	8.25	TL	All	Highway	D	С	В	73
H1020R24	285/75R24.5 147/144M	16	15.5 19.6	8.25	TL	All	Highway	-	-	-	-
H1020R01	255/70R22.5 140/137M	16	13.0 16.0	7.50	TL	All	Highway	-	-	-	-
H1020R10	275/70R22.5 148/145M	16	14.5 18.4	8.25	TL	All	Highway	E	С	В	73
H1020R15	295/80R22.5 152/149M	18	15.5 19.6	9.00	TL	All	Highway	D	С	В	73
H1020R17	315/70R22.5 154/150M	20	15.0 19.0	9.00	TL	All	Highway	D	С	В	73
H1020R18	315/80R22.5 156/150M	20	15.5 19.6	9.00	TL	All	Highway	D	С	В	73
H1020R16	12R22.5 152/149M	18	15.5 19.6	9.00	TL	All	Highway	D	С	В	73
H1020R19	385/55R22.5 160L	20	15.5 19.6	12.25	TL	All	Highway	С	С	В	73
H1020R20	385/65R22.5 160L	20	15.5 19.6	11.75	TL	All	Highway	С	С	В	73
	ng Sizes The Ishelling informati	on is subio	t to change with								

* New Developing Sizes. The labelling information is subjet to change without notice.



HEAVY TRUCK

0



- Application: Steer Wheel for long distance, also can be used on Trailer Wheel.
- Suitable for high speed on good road surface application, with excellent durability, anti-side wear performance.
- Longer mileage, Lower noise, Good stone-picking prevention.







- Application: Steer Wheel for long distance, also can be used as All Position pattern.
- New designed pattern, Suitable for well paved road condition with high speed level and excellent durability.
- Heavy loading capacity, Low heat build-up, High speed and Low noise.

m+s 175-22.5 INCH

ltem No.	Sizes Description	Ply Rating	Tread Depth MM 1/32"	Standard Rim	Tubeless/ Tube	Rim position	Application				dB
H3060R01	*215/75R17.5 128/	126M 16	12.0 15.0	6.00	TL	All	Highway	-	-	-	-
H3060R02	*225/75R17.5 129/	127M 16	12.5 15.8	6.75	TL	All	Highway	-	-	-	-
H3060R03	*235/75R17.5 132/	130M 16	12.5 15.8	6.75	TL	All	Highway	-	-	-	-
H3060R04	*245/70R17.5 136/	134M 16	12.5 15.8	7.50	TL	All	Highway	-	-	-	-
H3060R05	*245/70R19.5 136/	134M 16	12.5 15.8	7.50	TL	All	Highway	-	-	-	-
H3060R06	*265/70R19.5 140/	138M 16	12.5 15.8	7.50	TL	All	Highway	-	-	-	-
H3060R07	*285/70R19.5 146/	144M 16	13.0 16.4	8.25	TL	All	Highway	-	-	-	-
H3060R08	*305/70R19.5 148/	145M 16	14.0 17.6	9.00	TL	All	Highway	-	-	-	-
H3060R09	*11R22.5 148/	145M 16	14.5 18.4	8.25	TL	All	Highway	-	-	-	-
H3060R10	12R22.5 152/	149M 18	15.0 19.0	9.00	TL	All	Highway	-	-	-	-
H3060R11	295/60R22.5 150/	147M 18	15.0 19.0	9.00	TL	All	Highway	D	С	В	72
H3060R12	295/80R22.5 152/	149M 18	15.5 19.6	9.00	TL	All	Highway	D	С	В	72
H3060R13	315/80R22.5 157/	154M 20	15.0 19.0	9.00	TL	All	Highway	D	С	В	72
H3060R14	*315/70R22.5 154/	150M 20	15.0 19.0	9.00	TL	All	Highway	D	С	А	71
H3060R15	*315/60R22.5 156/	150L 20	15.0 19.0	9.00	TL	All	Highway	D	С	В	72

* New Developing Sizes. The labelling information is subjet to change without notice.

M+S 175-24.5 INCH

ltem No.	Sizes Description	Ply Rating	Tread Depth MM 1/32"	Standard Rim	Tubeless/ Tube	Rim position	Application				dB
H1022R01	315/80R22.5 156/150M	20	15.0 19.0	9.00	TL	All	Highway	-	-	-	-
H1022R03	12R22.5 152/149L	18	15.0 19.0	9.00	TL	All	Highway	-	-	-	-
H1022R02	9.5R17.5 143/141J	18	13.0 16.4	6.75	TL	All	Highway	-	-	-	-







WA1062+



• Application: All Position Wheels for On/Off use.

- Mixed pattern, Suitable for mixed road surface and relatively poor road condition with sideslip resistance.
- Excellent crack & tear resistance, High speed, Long mileage.



O Standard Wheel ○ Permitted Wheel ⑧ Prohibited Wheel

- Application: All Position Wheels for long mileage load series.
- New designed pattern, Suitable for well paved road condition with excellent durability.
- Standard load, Low heat build-up, High speed.

M+S 16-24.5 INCH

ltem No.	Sizes Description	Ply Rating	Tread Depth MM 1/32"	Standard Rim	Tubeless/ Tube	Rim position	Application				dB
A1060R15	7.00R16LT 118/114L	14	12.0 15.0	5.50	TT	All	On/Off	-	-	-	-
A1060R13	7.50R16LT 122/118L	14	13.0 16.4	6.50	TT	All	On/Off	E	E	В	73
A1060R14	8.25R16LT 128/124K	16	13.0 16.4	6.50	TT	All	On/Off	E	E	В	73
A1060R06	9.00R20 144/142K	16	15.5 19.6	7.00	TT	All	On/Off	D	С	В	73
A1060R07	10.00R20 149/146K	18	16.0 20.2	7.50	TT	All	On/Off	D	С	В	73
A1060R08	11.00R20 150/147K	18	16.0 20.2	8.00	TT	All	On/Off	D	С	В	73
A1060R09	12.00R20 156/153K	20	16.0 20.2	8.50	TT	All	On/Off	D	С	В	73
A1060R10	12.00R24 160/157K	20	15.0 20.2	8.50	TT	All	On/Off	D	С	В	73
A1060R01	11R22.5 148/145M	16	14.5 18.4	8.25	TL	All	On/Off	D	С	В	73
A1060R02	11R24.5 149/146M	16	14.5 18.4	8.25	TL	All	On/Off	D	С	В	73
A1060R11	295/80R22.5 152/149M	18	15.0 19.0	9.00	TL	All	On/Off	С	С	В	73
A1060R04	315/80R22.5 156/150M	20	15.0 19.0	9.00	TL	All	On/Off	С	С	В	73
A1060R03	12R22.5 152/149M	18	15.0 19.0	9.00	TL	All	On/Off	С	С	В	73
A1060R05	13R22.5 156/150L	20	15.0 19.0	9.75	TL	All	On/Off	С	С	В	73

* New Developing Sizes. The labelling information is subjet to change without notice.

M+S 24 INCH

ltem No.	Sizes Description	Ply Rating	Tread Depth MM 1/32"	Standard Rim	Tubeless/ Tube	Rim position	Application				dB
A1062R01+	12.00R24 160/157K	20	16.0 20.8	8.50	TT	All	On/Off	-	-	-	-





HEAVY TRUCK

WAI066



WAI068



- Application: All Position Wheels for On/Off use.
- Mixed pattern, Suitable for mixed road surface and relatively poor road condition with high loading capability.
- Excellent crack & tear resistance, Good anti-uneven wear character.



- Application: All Position Wheels for long mileage load series.
- New designed pattern, Suitable for well paved road condition with excellent durability.
- Standard load, Low heat build-up, High speed.

m+s 20 INCH

ltem No.	Sizes Description	Ply Rating	Tread Depth MM 1/32"	Standard Rim	Tubeless/ Tube	Rim position	Application				dB
A1066R03	9.00R20 144/142K	16	15.5 19.6	7.00	TT	All	On/Off	-	-	-	-
A1066R04	10.00R20 149/146K	18	16.0 20.2	7.50	TT	All	On/Off	-	-	-	-
A1066R01	11.00R20 152/149K	18	16.0 20.2	8.00	TT	All	On/Off	-	-	-	-
A1066R02	12.00R20 156/153K	20	16.0 20.2	8.50	TT	All	On/Off	-	-	-	-

M+S 24 INCH

ltem No.	Sizes Description	Ply Rating	Tread Depth MM 1/32"	Standard Rim	Tubeless/ Tube	Rim position	Application				dB
A1068R01	12.00R24 160/157K	20	16.0 20.2	8.50	TT	All	On/Off	E	С	В	73







HEAVY TRUCK

WAI088



WD2000



- O Standard Wheel Permitted Wheel ⊗ Prohibited Wheel
- Application: Drive Wheel for medium mileage loading series.
- Close Shoulder designs, the block pattern offer excellent drive force and good braking performance on paved road condition.
- Excellent load capability, Longer mileage, Super Durability.

m+s 22.5-24.5 INCH

ltem No.	Sizes Description	Ply Rating	Tread Depth MM 1/32"	Standard Rim	Tubeless/ Tube	Rim position	Application				dB
D2000R02	11R22.5 148/145M	16	20.0 25.2	8.25	TL	Drive	Highway	-	-	-	-
D2000R06	295/75R22.5 146/143K	16	20.0 25.2	9.00	TL	Drive	Highway	-	-	-	-
D2000R04	11R24.5 149/146K	16	20.0 25.2	8.25	TL	Drive	Highway	-	-	-	-
D2000R08	285/75R24.5 147/144L	16	20.0 25.2	8.25	TL	Drive	Highway	-	-	-	-





m+s 20 INCH

0- 1 000

All Position pattern.

• Standard Wheel • Permitted Wheel • Prohibited Wheel

• Application: Steer Wheel for long distance, also can be used as

• New designed pattern, Suitable for well paved road condition with high speed level and excellent durability.

• Heavy loading capacity, Low heat build-up, High speed and Low noise.

ltem No.	Sizes Description	Ply Rating	Tread Depth MM 1/32"	Standard Rim	Tubeless/ Tube	Rim position	Application				dB	
A1088R01	11.00R20 152/149K	18	16.5 20.8	8.00	TT	All	Highway	-	-	-	-	



HEAVY TRUCK 10





- Application: Drive Wheel for medium mileage load series.
- Open Shoulder designs, the block pattern offer excellent drive force and anti-peeling performance on paved and unpaved roads.
- Excellent load capability, Longer mileage, Super Durability.



WDZ040



- Application: Drive Wheel for short distance on/off road use.
- Suitable for low or middle speed ride on/off road condition, with powerful grip and high loading ability.
- Longer Mileage, Strong Structure, Good anti-wear performance.

m+S 1*7S*-*2*4*.S INCH*

ltem No.	Size Descrip	-	Ply Rating	Tread Depth MM 1/32"	Standard Rim	Tubeless/ Tube	Rim position	Application				dB
D2020R26	*8.5R17.5	121/120L	16	15.0 19.0	6.00	TL	Drive	Highway	-	-	-	-
D2020R27	9.5R17.5	131/129L	16	15.0 19.0	6.75	TL	Drive	Highway	-	-	-	-
D2020R02	215/75R17.5	127/124M	16	15.0 19.0	6.00	TL	Drive	Highway	E	С	В	75
D2020R03	*225/75R17.5	129/127M	16	15.0 19.0	6.75	TL	Drive	Highway	-	-	-	-
D2020R04	235/75R17.5	132/130M	16	15.5 19.6	6.75	TL	Drive	Highway	E	С	В	75
D2020R28	235/75R17.5	143/141J	18	15.5 19.6	6.75	TL	Drive	Highway	E	С	В	75
D2020R05	*245/70R17.5	136/134M	16	15.5 19.6	7.50	TL	Drive	Highway	-	-	-	-
D2020R06	225/70R19.5	128/126M	14	15.5 19.6	6.75	TL	Drive	Highway	E	С	В	75
D2020R07	245/70R19.5	136/134M	16	15.5 19.6	7.50	TL	Drive	Highway	E	С	В	75
D2020R08	265/70R19.5	140/138M	16	15.5 19.6	7.50	TL	Drive	Highway	E	С	В	75
D2020R29	265/70R19.5	143/141J	18	15.5 19.6	7.50	TL	Drive	Highway	E	С	В	75
D2020T09	285/70R19.5	146/144M	16	16.0 20.0	8.25	TL	Drive	Highway	E	С	В	75
D2020R12	11R22.5	148/145M	16	20.0 25.2	8.25	TL	Drive	Highway	E	С	В	75
D2020R14	*295/75R22.5	146/143K	16	20.0 25.2	9.00	TL	Drive	Highway	E	С	В	75
D2020R22	11R24.5	149/146K	16	20.0 25.2	8.25	TL	Drive	Highway	E	В	В	75
D2020R23	*285/75R24.5	147/144L	16	20.0 25.2	8.25	TL	Drive	Highway	-	-	-	-
D2020R10	275/70R22.5	148/145M	16	18.0 22.8	8.25	TL	Drive	Highway	E	С	В	75
D2020R15	295/80R22.5	152/149M	18	20.0 25.2	9.00	TL	Drive	Highway	E	В	В	75
D2020R17	315/70R22.5	154/150M	20	20.0 25.2	9.00	TL	Drive	Highway	E	В	В	75
D2020R18	315/80R22.5	156/150M	20	20.0 25.2	9.00	TL	Drive	Highway	E	В	В	75
D2020R16	12R22.5	152/149K	18	20.0 25.2	9.00	TL	Drive	Highway	E	С	В	75
D2020R20	10.00R20	149/146K	18	20.0 25.2	7.50	TT	Drive	Highway	E	В	В	75

* New Developing Sizes. The labelling information is subjet to change without notice.

M+S 22.5-24.5 INCH

	ltem No.	-	izes ription	Ply Rating	Tread Depth MM 1/32"	Sta F
[2040R01	10.00R2	20 149/146K	18	20.0 25.2	7





ndard Rim	Tubeless/ Tube	Rim position	Application				dB
.50	TT	Drive	On/Off	-	-	-	-

HEAVY TRUCK 12





- Application: Drive Wheel for On/Off Road use.
- Suitable for mix road use and relatively poor road condition with excellent traction character.
- Excellent load capability, Longer mileage, Good anti-wearing.

M+S 22.5 INCH

○ Standard Wheel ○ Permitted Wheel ⑧ Prohibited Wheel

with powerful grip and high loading ability.

• Application: Drive Wheel for short distance on/off road use.

• Suitable for low or middle speed ride on/off road condition,

• Longer Mileage, Strong Structure, Good anti-wear performance.

ltem No.	Sizes Description	Ply Rating	Tread Depth MM 1/32"	Standard Rim	Tubeless/ Tube	Rim position	Application				dB
D2048R02	315/80R22.5 156/150K	20	18.0 22.8	9.00	TL	Drive	On/Off	-	-	-	-
D2048R01	12R22.5 152/149K	18	20.0 25.2	9.00	TL	Drive	On/Off	-	-	-	-



M+S 22.5-24.5 INCH

ltem No.	Sizes Description	Ply Rating	Tread Depth MM 1/32"	Standard Rim	Tubeless/ Tube	Rim position	Application				dB
D2060R01	11R22.5 148/145M	16	20.0 25.2	6.00	TL	Drive	On/Off	D	С	А	73
D2060R06	11R24.5 149/146K	16	20.0 25.2	6.75	TL	Drive	On/Off	D	С	А	73
D2060R02	295/80R22.5 152/149L	18	20.0 25.2	6.00	TL	Drive	On/Off	D	В	А	73
D2060R04	315/80R22.5 156/150K	20	20.0 25.2	6.75	TL	Drive	On/Off	D	В	А	73
D2060R03	12R22.5 152/149K	18	20.0 25.2	6.75	TL	Drive	On/Off	D	В	А	73
D2060R05	13R22.5 156/150K	20	20.0 25.2	7.50	TL	Drive	On/Off	D	В	А	73






HEAVY TRUCK 14









- Application: Drive Wheel for medium mileage load series.
- Open Sahoulder designs, the block pattern offer excellent drive force and anti-peeling performance on paved and unpaved roads.
- Excellent load capability, Longer mileage, Super Durability.



M+S 16-20 INCH

Item	Sizes	Ply	Tread Depth	Standard	Tubeless/	Rim	Application	0			dB
No.	Description	Rating	MM 1/32"	Rim	Tube	position					
D2062R07	7.00R16LT 118/114K	14	14.5 18.4	5.50	TT	Drive	On/Off	-	-	-	-
D2062R05	7.50R16LT 122/118K	14	14.5 18.4	6.50	TT	Drive	On/Off	-	-	-	-
D2062R06	8.25R16LT 128/124K	16	14.5 18.4	6.50	TT	Drive	On/Off	-	-	-	-
D2062R01	9.00R20 144/142K	16	18.0 22.8	7.00	TT	Drive	On/Off	-	-	-	-
D2062R02	10.00R20 149/146K	18	18.0 22.8	7.50	TT	Drive	On/Off	-	-	-	-

M+S 20 INCH

ltem No.	Sizes Description	Ply Rating	Tread Depth MM 1/32"	Standard Rim	Tubeless/ Tube	Rim position	Application				dB
D2062R03+	11.00R20 152/149K	18	18.5 23.4	8.00	TT	Drive	On/Off	-	-	-	-
D2060R04+	12.00R20 156/153K	20	19.5 24.6	8.50	TT	Drive	On/Off	-	-	-	-





HEAVY TRUCK 16



- Application: Drive Wheel for short distance on/off road use.
- Suitable for low or middle speed ride on/off road condition, with powerful grip and high loading ability.
- Longer Mileage, Strong Structure, Good anti-wear performance.



WD2068



- Application: Drive Wheel for short distance on/off road use.
- Suitable for low or middle speed ride on/off road condition, with powerful grip and high loading ability.
- Longer Mileage, Strong Structure, Good anti-wear performance.

m+S 20 INCH

ltem No.	Sizes Description	Ply Rating	mede beptin	Standard Rim	Tubeless/ Tube	Rim position	Application				dB
D2066R01	11.00R20 152/149J	18	18.5 23.4	8.00	TT	Drive	On/Off	-	-	-	-
D2066R02	12.00R20 156/153J	20	19.5 24.6	8.50	TT	Drive	On/Off	-	-	-	-

M+S 24 INCH

ltem	Sizes	Ply	Tread Depth	Star
No.	Description	Rating	MM 1/32"	R
D2068R01	12.00R24 160/157K	20	16.0 20.8	







ndard Rim	Tubeless/ Tube	Rim position	Application				dB
.50	TT	Drive	On/Off	-	-	-	-

HEAVY TRUCK 18



- Application: Drive Wheel for medium mileage load series.
- Open Shoulder designs, the block pattern offer excellent drive force and anti-peeling performance on paved and unpaved roads.
- Excellent load capability, Longer mileage, Super Durability.



WDZ088



- Application: Drive Wheel for short distance on/off road use.
- Suitable for low or middle speed ride on/off road condition, with powerful grip and high loading ability.
- Longer Mileage, Strong Structure, Good anti-wear performance.

M+S 20 INCH

ltem No.	Sizes Description	Ply Rating	Tread Depth MM 1/32"	Standard Rim	Tubeless/ Tube	Rim position	Application				dB
D2080R01	9.00R20 144/142G	16	20.0 25.2	7.0	TT	Drive	On/Off	-	-	-	-
D2080R02	10.00R20 149/146G	18	20.0 25.2	7.5	TT	Drive	On/Off	-	-	-	-
D2080R03	11.00R20 152/149G	18	21.0 26.5	8.0	TT	Drive	On/Off	-	-	-	-
D2080R04	12.00R20 156/153G	20	21.0 26.5	8.5	TT	Drive	On/Off	-	-	-	-



m+s 20-24.5 INCH

ltem No.	Sizes Description	Ply Rating	Tread Depth MM 1/32"	Standard Rim	Tubeless/ Tube	Rim position	Application				dB
D2088R01	11.00R20 152/	149G 18	21.0 26.4	8.00	TT	Drive	Off	-	-	-	-
D2088R02	12.00R20 156/	153G 20	22.0 27.8	8.50	TT	Drive	Off	-	-	-	-
D2088R03	12.00R24 160/	157K 20	22.0 27.8	8.50	TT	Drive	Off	-	-	-	-
D2088R04	11R22.5 146/	143K 16	22.0 27.8	8.25	TL	Drive	Off	-	-	-	-
D2088R05	*11R24.5 149/	146G 16	22.0 27.8	8.25	TL	Drive	Off	-	-	-	-
D2088R06	295/80R22.5 152/	149K 18	22.0 27.8	9.00	TL	Drive	Off	-	-	-	-
D2088R07	*315/80R22.5 156/	150K 20	22.0 27.8	9.00	TL	Drive	Off	-	-	-	-
D2088R08	12R22.5 152/	149K 18	22.0 27.8	9.00	TL	Drive	Off	-	-	-	-
D2088R09	13R22.5 156/	150K 20	22.0 27.8	9.75	TL	Drive	Off	-	-	-	-

* New Developing Sizes. The labelling information is subjet to change without notice.





- Application: Drive Wheel for medium mileage load series.
- Open Shoulder designs, the block pattern offer excellent drive force and anti-peeling performance on paved and unpaved roads.
- Excellent load capability, Longer mileage, Super Durability.





- Application: Drive Wheel for medium mileage load series.
- Open Shoulder designs, the block pattern offer excellent drive force and anti-peeling performance on paved and unpaved roads.
- Excellent load capability, Longer mileage, Super Durability.

m+s 175-22.5 INCH

ltem No.	Size Descrip		Ply Rating	Tread Dep MM 1/32		I Tubeless/ Tube	Rim position	Application				dB
D3080R01	*215/75R17.5	128/126M	16	15.0 19	.0 6.00	TL	Drive	Highway	-	-	-	-
D3080R02	*225/75R17.5	129/127M	16	15.5 19	.6 6.75	TL	Drive	Highway	-	-	-	-
D3080R03	*235/75R17.5	132/130M	16	15.5 19	.6 6.75	TL	Drive	Highway	-	-	-	-
D3080R04	*245/70R17.5	136/134M	16	15.5 19	.6 7.50	TL	Drive	Highway	-	-	-	-
D3080R05	*245/70R19.5	136/134M	16	15.5 19	.6 7.50	TL	Drive	Highway	-	-	-	-
D3080R06	*265/70R19.5	140/138M	16	15.5 19	.6 7.50	TL	Drive	Highway	-	-	-	-
D3080R07	*285/70R19.5	146/144M	16	16.0 20	.2 8.25	TL	Drive	Highway	-	-	-	-
D3080R08	*305/70R19.5	148/145M	16	18.0 22	.8 9.00	TL	Drive	Highway	-	-	-	-
D3080R09	*11R22.5	148/145M	16	20.0 25	.2 8.25	TL	Drive	Highway	-	-	-	-
D3080R10	12R22.5	152/149M	18	20.0 25	.2 9.00	TL	Drive	Highway	-	-	-	-
D3080R11	295/60R22.5	150/147M	18	20.0 25	.2 9.00	TL	Drive	Highway	D	С	В	74
D3080R12	295/80R22.5	152/149M	18	20.0 25	.2 9.00	TL	Drive	Highway	-	-	-	-
D3080R13	315/80R22.5	157/154M	20	20.0 25	.2 9.00	TL	Drive	Highway	D	С	В	74
D3080R14	*315/70R22.5	154/150M	20	20.0 25	.2 9.00	TL	Drive	Highway	D	С	А	73
D3080R15	*315/60R22.5	156/150L	20	20.0 25	.2 9.00	TL	Drive	Higheay	D	С	В	73

* New Developing Sizes. The labelling information is subjet to change without notice.

m+s 20-24.5 INCH

	ltem No.	Sizes Description	Ply Rating	Tread Depth MM 1/32"	Standard Rim	Tubeless/ Tube	Rim position	Application				dB
DB	8082R01	315/80R22.5 157/154M	20	22.0 27.8	9.00	TL	Drive	Highway	E	С	В	75





HEAVY TRUCK 22

WT3000



- Application: Trailer Wheel for regional use.
- Suitable for high and medium speed on good road surface with excellent anti- skid-side character and drainage performance.
- Excellent loading capacity, Low rolling resistance, Low noise.



WT3020



- Application: Trailer Wheel for regional use.
- Suitable for high speed on paved road surface with excellent anti-skid-side character and durability performance.
- Excellent loading capacity, Low rolling resistance, Low noise.

M+S 175-22.5 INCH

ltem No.	Sizes Descripti		Ply Rating	Tread Depth MM 1/32"	Standard Rim	Tubeless/ Tube	Rim position	Application				dB
T3000R01	215/75R17.5 1	135/133J	18	12.0 15.0	6.00	TL	Trailer	Highway	E	С	В	73
T3000R02	235/75R17.5 1	143/141J	18	12.5 15.8	6.75	TL	Trailer	Highway	E	С	В	73
T3000R03	225/70R19.5 1	128/126M	14	12.5 15.8	6.75	TL	Trailer	Highway	E	С	В	73
T3000R04	245/70R19.5 1	136/134M	16	12.5 15.8	7.50	TL	Trailer	Highway	E	С	В	73
T3000R05	265/70R19.5 1	143/141J	18	12.5 15.8	7.50	TL	Trailer	Highway	E	С	В	73
T3000R06	285/70R19.5	150/148J	18	13.0 16.0	8.25	TL	Trailer	Highway	E	С	В	73
T3000R07	275/70R22.5	148/145M	16	14.5 18.4	8.25	TL	Trailer	Highway	E	С	В	73
T3000R08	385/55R22.5 1	160L	20	15.5 19.6	12.25	TL	Trailer	Highway	С	С	В	73
T3000R09	385/65R22.5 1	160L	20	15.5 19.6	11.75	TL	Trailer	Highway	С	С	В	73
T3000R10	*425/65R22.5	165K	20	15.5 19.6	13.00	TL	Trailer	Highway	-	-	-	-
T3000R11	445/65R22.5	169K	20	16.0 20.2	13.00	TL	Trailer	Highway	С	С	В	73

* New Developing Sizes. The labelling information is subjet to change without notice.

*m***+S 22.5** INCH

ltem No.	Sizes Description	Ply Rating	Tread Depth MM 1/32"	Standard Rim	Tubeless/ Tube	Rim position	Application				dB
T3020R01	385/65R22.5 160L	20	15.5 19.6	11.75	TL	Trailer	Highway	-	-	-	-
T3020R02	*425/65R22.5 165K	20	15.5 19.6	13.00	TL	Trailer	Highway	-	-	-	-

* New Developing Sizes. The labelling information is subjet to change without notice.





HEAVY TRUCK 24

WT3030



WT5000



- Application: Drive Wheel for On/Off Road use.
- Suitable for mix road use and relatively poor road condition with excellent traction character.
- Excellent load capability, Longer mileage, Good antiwearing.



○ Standard Wheel ○ Permitted Wheel ⑧ Prohibited Wheel

- Application: Trailer Wheel for regional use.
- Suitable for high speed on paved road surface with excellent anti-skid-side character and durability performance.
- Excellent loading capacity, Low rolling resistance, Low noise.

*m***+S** 22.5 INCH

ltem No.	Sizes Descript	-	Ply Rating	Tread Depth MM 1/32"	Standard Rim	Tubeless/ Tube	Rim position	Application				dB
T3030R01	*385/55R22.5	160L	20	16.0 20.2	12.25	TL	All	On/Off	С	С	В	73
T3030R02	385/65R22.5	160L	20	16.0 20.2	11.75	TL	All	On/Off	С	В	В	73
T3030R03	*425/65R22.5	165K	20	16.0 20.2	13.00	TL	All	On/Off	-	-	-	-
T3030R04	445/65R22.5	169K	20	16.0 20.2	13.00	TL	All	On/Off	С	В	В	74

* New Developing Sizes. The labelling information is subjet to change without notice.



*m***+S 22.5** INCH

ltem	Sizes	Ply	Tread Depth	Star
No.	Description	Rating	MM 1/32"	R
T5000R01	*385/65R22.5 164K	24	15.0 18.9	11

* New Developing Sizes. The labelling information is subjet to change without notice.





ndard lim	Tubeless/ Tube	Rim position	Application				dB
75	TL	Trailer	Highway	-	-	-	-

HEAVY TRUCK 26

WT5050

TBR CERTIFICATES



- Application: Drive Wheel for On/Off Road use.
- Suitable for mix road use and relatively poor road condition with excellent traction character.
- Excellent load capability, Longer mileage, Good antiwearing.





ltem No.	Sizes Description	Ply Rating	Tread Depth MM 1/32"		Tubeless/ Tube	Rim position	Application				dB
T5050R01	*385/65R22.5 164K	24	17.0 21.4	11.75	TL	All	On/Off	-	-	-	-

* New Developing Sizes. The labelling information is subjet to change without notice.



SMART	-WAY
(MERIS DATE REMOVEMENT, REMOVING ADMON Managar 10 Juni Mil - 1 III - Managar 10 Juni	2. Varified her reling missager into more he installed on all outpressions of the tractor and applications. A set of the set of t
 Dan Wang, Instance Tablant: The Co. Lofe, MediaW Wao, Schole Anad Variet, Houston Subaray Zone Megawag Chy. Shanding Provider. Net Me. Wang. 	circles to modified turns that are include: the original estimation. As a modification of PLF NonetWork transition of the second statements of the second statement of the
We U.S. Environmental Theorems Lynco (TAP) is in version 20 Monthly grin theory Tar Ca, and a sequence to conditionate the WO25000 CV USEND on for our rest-based during data are random. Note a data are noted as a rest-based processing of the WO25000 CV USEND on for our rest-based during data are random sequences and the sequences are random sequences and the sequences are random sequ	Thesh yes for participating in 129.5 Standings Vandauson Program. If you have any quantum an enemonic, plane entroid 1. Energh Bachane, of any staff, as 20:303-00375. Standards, Katalanda, Theorem Statistics Charling Statistics and Statistics Charlos Official of theorem Statistics Charlos Official of theorem Statistics and Mar Quarky.
In following product is opposed as a Virifield size failing Resistance First in the InsertWay scheduler Program The Mandemer Mandemer Reschart For Co., Lift The Insert and Molett WINBFORCE WINDS LEXVECTOR SIZE	Endowe
Test Mathod: 19028588 Asis Position Qualifying for Verification: Steer	
he following operating oritoria must be mut in order for trucks to achieve the aforementioned evolution	
1. Thes are used on the antic positioners stated above on a line-basil class-8 stretor staller.	

С	ertificate				
Energy	Efficiency Label			Anachtru Saud Star	njeliko/le cristorityo2/le capacital Baskil ndards, Metrology and Quality Org.
		0 10 0 10			
	standards, Metrology and SHANDONG HAOHUA TIP		ASO)		
	ergy efficiency label Accordin		2016 , for the	following pr	oduct:
The Product	Manufacturer & Commercial Name	Tire Specs	RR Grade	WG Grade	Licence Number
Vehicle Tire		315/80 R22.5 C3 156 K	Average	Good	TR012229421







Ansate Ansate Ansate Ansate	Anna Anna Anna Anna Anna Anna Anna Anna	Anna Anna Anna Anna Anna Anna Anna Anna	Anna Anna Anna Anna Anna Anna Anna Anna	Here and the set of th	Santala K Santala
Barry Barry <th< td=""><td>Barry Barry <th< td=""><td>Barry Barry <th< td=""><td>Barry Barry <th< td=""><td>Hang et al. (1997) Hang e</td><td>x ingt 28 Regresentation Trands Law Job 4045 4045 Formed Co 40</td></th<></td></th<></td></th<></td></th<>	Barry Barry <th< td=""><td>Barry Barry <th< td=""><td>Barry Barry <th< td=""><td>Hang et al. (1997) Hang e</td><td>x ingt 28 Regresentation Trands Law Job 4045 4045 Formed Co 40</td></th<></td></th<></td></th<>	Barry Barry <th< td=""><td>Barry Barry <th< td=""><td>Hang et al. (1997) Hang e</td><td>x ingt 28 Regresentation Trands Law Job 4045 4045 Formed Co 40</td></th<></td></th<>	Barry Barry <th< td=""><td>Hang et al. (1997) Hang e</td><td>x ingt 28 Regresentation Trands Law Job 4045 4045 Formed Co 40</td></th<>	Hang et al. (1997) Hang e	x ingt 28 Regresentation Trands Law Job 4045 4045 Formed Co 40
Marting And Marchard Andrey Name Andrew Marchard Andrey Name Andrew Marchard Andrey Name Andrew Marchard Andrew Name Andrew Marcharde Andrew Marchard Andrew Marchard Andrew Name	Markar Andrewska refererer Markar Markar Markar Markar Markar<	Markar Andrewska refererer Markar Markar Markar Markar Markar<	Markar Andrewska refererer Markar Markar Markar Markar Markar<	Marcular of the parameter second second se	201 20 20 20 20 20 20 20 20 20 20 20 20 20
Normal Normal Normal Normal International 1000 1000 1000 1000 International 1000 1000 1000 1000 1000 International 1000	Normal Normal Normal Normal Contract Contract Contract Contract Contract Contract Contract Contract Contract Contract Contract Contract Contract Contract Contract Contract Contract Normal Contract Contract Contract Contract Contract Normal Contract Contract Contract Contract Contract Normal Contract Contract Contract Contract Contract Contract Normal Contract Cont <td>Normal Normal Normal Normal International 40.44 Normal 40.44 International 10.44 10.44 10.44</td> <td>Normal Normal Normal Normal International 40.44 Normal 40.44 International 10.44 10.44 10.44</td> <td>International Control of the Internation of Control of</td> <td>28 Nagreenshin Traik LW 304 0.20 1047 N445 47 Facesed G Wel 48.3 con</td>	Normal Normal Normal Normal International 40.44 Normal 40.44 International 10.44 10.44 10.44	Normal Normal Normal Normal International 40.44 Normal 40.44 International 10.44 10.44 10.44	International Control of the Internation of Control of	28 Nagreenshin Traik LW 304 0.20 1047 N445 47 Facesed G Wel 48.3 con
Marcine Construint Marcine	Marcine State	Marcine State	Marcine State	Marcine All set of the set	Represente Track Las Met- 0.3: Met- 10 1015 to- 1015 to-
Margin Application Application Margin Margin Margin Margin Margin Margin Margin Margin <td>Markan Sangarang Markan Sangarang<</td> <td>Markan Sangarang Markan Sangarang<</td> <td>Markan Sangarang Markan Sangarang<</td> <td>Marcine All set of the set</td> <td>Tradit Like 304 0.5 10427 N405 1 47 7 7 805 47 8 8 9 4 3 4 4 3 4 5 3 4 5 4 5 4 5 4 5 4 5 4 5</td>	Markan Sangarang Markan Sangarang<	Markan Sangarang Markan Sangarang<	Markan Sangarang Markan Sangarang<	Marcine All set of the set	Tradit Like 304 0.5 10427 N405 1 47 7 7 805 47 8 8 9 4 3 4 4 3 4 5 3 4 5 4 5 4 5 4 5 4 5 4 5
Answire Answire <t< td=""><td>Annue Antonio Indonesia (Marcine) (M</td><td>Annue Antonio Indonesia (Marcine) (M</td><td>Annue Antonio Indonesia (Marcine) (M</td><td>District Bolds Bolds</td><td>Lin 104 0.5: 1047 1045 07 7 mmd 0 104 104 104 104 104 104 104</td></t<>	Annue Antonio Indonesia (Marcine) (M	Annue Antonio Indonesia (Marcine) (M	Annue Antonio Indonesia (Marcine) (M	District Bolds	Lin 104 0.5: 1047 1045 07 7 mmd 0 104 104 104 104 104 104 104
Marcina 44.4 No. Substance (M) (S) 4.8 40.5 Marcina Marcina Marcina Marcina Marcina Marcina Marcina Marcina Marcina Marcina Marcina	Instrume 64.24 No. Solutionum (M.) 6.9 M J. Image: Solutionum (M.) Solutionum (M.) Solutionum (M.) Image: Solutionum	Instrume 64.24 No. Solutionum (M.) 6.9 M J. Image: Solutionum (M.) Solutionum (M.) Solutionum (M.) Image: Solutionum	Instrume 64.24 No. Solutionum (M.) 6.9 M J. Image: Solutionum (M.) Solutionum (M.) Solutionum (M.) Image: Solutionum	Instrume 441,44 Yes Descriptions 812, Mark Server, S	0.3:1947 Hold : Hold : Proved 0 W-4 H.3:
Image: Section (Section (Bit of the sector of	Bit of the sector of	Bit of the sector of	Banang Inergy () Bana	Ness
Banagi Kang Jung Bit Statubanes Unit: Bit Statubane	Image Image <th< td=""><td>Image Image <th< td=""><td>Image Image <th< td=""><td>Heard Bergy Win Deard Berger 105 Mori Ser In Association (a planma) Mori Ser In Association (a planma) Non-Ser In Association (a planma) Mori Ser In Association (a planma) Non-Ser In Association (a planma) Mori Ser In Association (a planma) Non-Ser In Association (a planma) Mori Ser In Association (a planma) Non-Ser In Association (a planma) Mori Ser In Association (a planma) Non-Ser In Association (a planma) Mori Ser In Association (a planma) Non-Ser In Association (a planma) Mori Ser In Association (a planma) Non-Ser In Association (a planma) Mori Ser In Association (a planma) Non-Ser In Association (a planma) Mori Ser In Association (a planma) Non-Ser In Association (a planma) Mori Ser In Association (a planma) Non-Ser In Association (a planma) Mori Ser In Association (a planma)</td><td>Ness</td></th<></td></th<></td></th<>	Image Image <th< td=""><td>Image Image <th< td=""><td>Heard Bergy Win Deard Berger 105 Mori Ser In Association (a planma) Mori Ser In Association (a planma) Non-Ser In Association (a planma) Mori Ser In Association (a planma) Non-Ser In Association (a planma) Mori Ser In Association (a planma) Non-Ser In Association (a planma) Mori Ser In Association (a planma) Non-Ser In Association (a planma) Mori Ser In Association (a planma) Non-Ser In Association (a planma) Mori Ser In Association (a planma) Non-Ser In Association (a planma) Mori Ser In Association (a planma) Non-Ser In Association (a planma) Mori Ser In Association (a planma) Non-Ser In Association (a planma) Mori Ser In Association (a planma) Non-Ser In Association (a planma) Mori Ser In Association (a planma) Non-Ser In Association (a planma) Mori Ser In Association (a planma)</td><td>Ness</td></th<></td></th<>	Image Image <th< td=""><td>Heard Bergy Win Deard Berger 105 Mori Ser In Association (a planma) Mori Ser In Association (a planma) Non-Ser In Association (a planma) Mori Ser In Association (a planma) Non-Ser In Association (a planma) Mori Ser In Association (a planma) Non-Ser In Association (a planma) Mori Ser In Association (a planma) Non-Ser In Association (a planma) Mori Ser In Association (a planma) Non-Ser In Association (a planma) Mori Ser In Association (a planma) Non-Ser In Association (a planma) Mori Ser In Association (a planma) Non-Ser In Association (a planma) Mori Ser In Association (a planma) Non-Ser In Association (a planma) Mori Ser In Association (a planma) Non-Ser In Association (a planma) Mori Ser In Association (a planma) Non-Ser In Association (a planma) Mori Ser In Association (a planma)</td><td>Ness</td></th<>	Heard Bergy Win Deard Berger 105 Mori Ser In Association (a planma) Mori Ser In Association (a planma) Non-Ser In Association (a planma) Mori Ser In Association (a planma) Non-Ser In Association (a planma) Mori Ser In Association (a planma) Non-Ser In Association (a planma) Mori Ser In Association (a planma) Non-Ser In Association (a planma) Mori Ser In Association (a planma) Non-Ser In Association (a planma) Mori Ser In Association (a planma) Non-Ser In Association (a planma) Mori Ser In Association (a planma) Non-Ser In Association (a planma) Mori Ser In Association (a planma) Non-Ser In Association (a planma) Mori Ser In Association (a planma) Non-Ser In Association (a planma) Mori Ser In Association (a planma) Non-Ser In Association (a planma) Mori Ser In Association (a planma)	Ness
Image: Section 2014 (Section 2014) (Section	Ali Anima and Anima a	Ali Anima and Anima a	Ali Anima and Anima a	Mat Material rate () and	0 90 90 90 90 90 90 90 90 90 90 90 90 90
44 Anomalysis of a biological state of a biologi	4 Anomalysis of a strain	4 Anomalysis of a strain	4 Anomalysis of a strain	48 Schward varupider to disinkal regulation for extrame of the technological participant for extrame of	0 805 96.5
Notes:	Markan Answer Answer<	Markan Answer Answer<	Markan Answer Answer<	Norkinske star Ner solverte direkt direktige production Star Star Star Star Star Star Star Star	0 805 96.5
Nature 0 Instruct out quentity, index, get to be set output to be the set output to be the set output to be be set output to be the set output to be be set output to be output to be	Nature 620 Testing - tangen and this, manage and this, manage and the second and the	Nature 620 Testing - tangen and this, manage and this, manage and the second and the	Nature 620 Testing - tangen and this, manage and this, manage and the second and the	Balance 40 Interactive for learning entry to below and the product of the sector of t	0 84 84
Company and 2003/03.10 Web Manage Research New Sey Holes (2) 603/03.11 Medie is the school angulation. 44.8 New Sey Holes (2) 603/03.11 Medie is the school and regulation. 44.8	Energy vi 4 03938117 for wei Samp Sampling Sam	Energy vi 4 03938117 for wei Samp Sampling Sam	Energy vi 4 03938117 for wei Samp Sampling Sam	Company of ease tables for the sector of a space of the technologic application Coefficient (HKC) 653 803 117 Anter to the technologic application Here Sing Index (Sp) 653 803 117 Anter to the technologic application	96.5 ····
taking instances GO3 023 117 Advers the technol regulation, 44, 3 + Sec. Sec. Sec. Sec. Sec. Sec. Se	Mang Analasan Mang Mang Mag Nan Grig Juan (20) 653 833 117 Advin the surface at agulation 46,3 km Nan Grig Juan (20) 653 833 117 Advin the surface at agulation 4548 Wang Kegjeng	Mang Analasan Mang Mang Mag Nan Grig Juan (20) 653 833 117 Advin the surface at agulation 46,3 km Nan Grig Juan (20) 653 833 117 Advin the surface at agulation 4548 Wang Kegjeng	Mang Analasan Mang Mang Mag Nan Grig Juan (20) 653 833 117 Advin the surface at agulation 46,3 km Nan Grig Juan (20) 653 833 117 Advin the surface at agulation 4548 Wang Kegjeng	Market Neurone 6653 (2011)7 Rafer to the school all regulation. Biel Grig belas (20) 6653 (2011)7 Rafer to the school all regulation.	**
Cardinant (Mar) 000 80 11 Market in the factorized in guadesis. BLA.co. Was Grap Select (2) 663 802 11 Market in the sectorized ingulation. 81.54.0 Wasang Englang	Cardinana (Mar) 603 80 10 Marko II Markova Angalanan, Markova Mar Griginda (S) 653 803 10 Markova Markova Angalanan, 44.83 Wang Englang	Cardinana (Mar) 603 80 10 Marko II Markova Angalanan, Markova Mar Griginda (S) 653 803 10 Markova Markova Angalanan, 44.83 Wang Englang	Cardinana (Mar) 603 80 10 Marko II Markova Angalanan, Markova Mar Griginda (S) 653 803 10 Markova Markova Angalanan, 44.83 Wang Englang	Caefficien (MC) 400 82 117 Addr 5 the sockean agulation. Met Grip Index (S) 650 803 117 Addr 5 the sockean agulation.	
Net Grig Seller (S): 653-853 117 Andre to the solvenus' regulation. 41.84	Net Grig belan (Sp. 653-803 117) Antor to the solvenul regulation. 81.88	Net Grig belan (Sp. 653-803 117) Antor to the solvenul regulation. 81.88	Net Grig belan (Sp. 653-803 117) Antor to the solvenul regulation. 81.88	Ret Grg Index (G) 553 808 117 Keller is the sectorical regulation.	41.42
Warg Regiang	Warg Regiang	Warg Regiang	Warg Regiang		
				Takanga Tukan ka	Ediport

HEAVY TRUCK 28



ENJOY YOUR TRIPS WITH WINDFORCE TYRES